



Table of Contents

General Information Functional Symbols Model Codes Technical Data Flow Curves Dimensions
Model Codes
Technical Data
Flow Curves
Application Notes
Released Part Numbers

General Information

Features

- For subplate mounting mounting pattern to DIN 24 340, form D,ISO 5781, CETOP-RP 121H,
- Three adjustment elements:
 - Rotary knob
 - Sleeve with hexagon and protective cap
 - Lockable rotary knob with scale
- Five Pressure settings
- Optional check valve

General

XCG-2V-10 pressure valves are pilot operated pressure reducing valves, which are controlled from the secondary circuit.

They basically consist of main valve (1) with main spool insert (3) and pilot valve (2) with pressure adjustment element.

At rest, the valves are open, fluid can freely pass from port B to port A via the main spool insert (3).

Pressure present in port A acts upon the bottom side of the main spool. At the same time there is pressure acting on the ball (6) in the

pilot valve (2) via the orifice (4) on the spiring-loaded side of the main piston (3) and via the port (5). Pressure from port A is also acting on the ball (6) via the orifice (7), control line (8), check valve (9) and orifice (10). According to setting of spring (11), pressure builds up in front of the ball (6), in port (5) and in spring chamber (12), holding the control piston (13) in the open position. Fluid can freely flow from port B to port A via main spool insert (3), until the pressure in port A exceeds the value set at spring (11) and opens the ball (6). The control piston (13) moves to closing position.

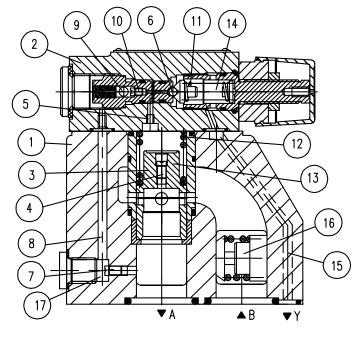
The desired reduced pressure is acheived, when

a balance between the pressure in port A and the pressure set at spring (11) is reached.

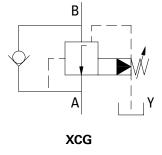
Pilot oil drain from spring chamber (14) to tank takes place externally via control line (15).

Free return flow from port A to B can be acheived by installing an optional check valve (16).

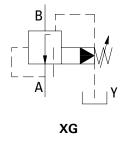
A pressure guage connection (17) allows the reduced pressure in port A to be monitored



Functional Symbols

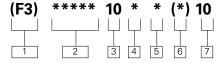






(without check valve)

Series X(C)G2V-10 **Model Code**



Seal Options

Blank - Nitrile, for Mineral oil Anti-wear hydraulic oil (class L-HFC), Water glycol (class L-HFC)

F3 - Fluorocarbon seals, for Phosphate Ester (class L_HFD)

2 Two stage reducing valve, Gasket mounted, 350 bar rated

XCG2V - With reverse flow check

XG2V - Without reverse flow check

3 Size

ISO6264-10 NFPA/ANSI R10 **10** - Cetop 10

4 Pressure Range

B – 50 bar

C – 100 bar **F** – 200 bar

G-315 bar

5 Adjustment

W - Wrench and cover

H - Knob

K - Lockable knob

6 External port thread

 \mathbf{F} – Metric

B – BSP

Design Number

10

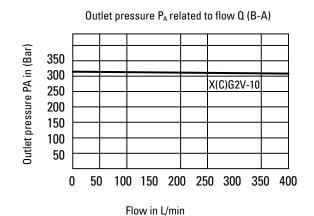
Series X(C)G2V-10 Technical Data

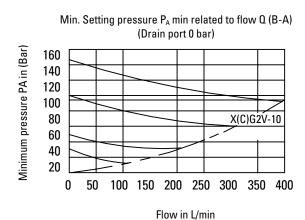
Hydraulic Technical Data

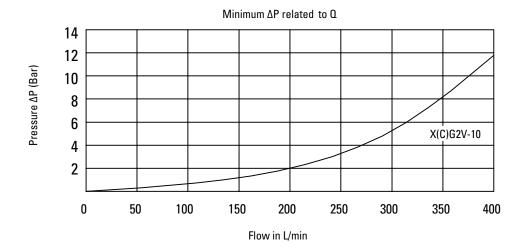
up to 315 bar
10 to 315 bar
up to 315 bar
400 L/min.
Fluid Mineral oils to (HL, HLP) DIN 51 524; Phosphate ester (HFD-R)
-30 up to + 80 (with Nitrile seals) -20 to + 80 (with Flurocarbon seals)
10 to 800
ISO 19/17/14

Flow Curves

(measured at v = 41 mm²/s and t = 50°C)



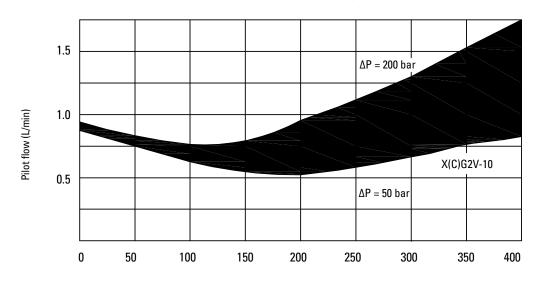




Series X(C) G2V-10 Flow Curves

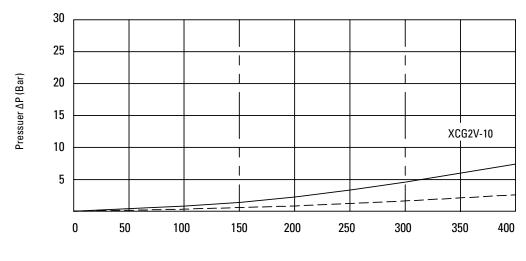
(measured at v = 41 mm²/s and t = 50°C)

Pilot flow related to flow (B-A) and to pressure ΔP



Flow in L/min

Pressure drop across check valve for reverse flow



Flow in L/min

 ΔP of reverse flow with main stage closed ΔP of reverse flow with main stage fully open

10

145

33

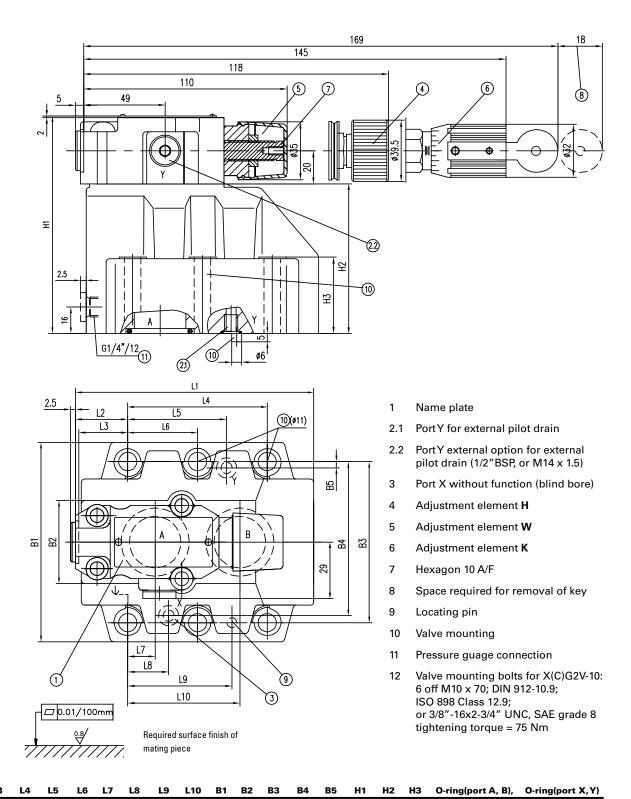
84.2

59.5

16.7

62.7

67.5



96.8

76

110

34.52x3.53

130

9.25x1.78

Application Notes

- **1.** The fluid must be filtered. The required fluid cleanliness level is ISO 19/17/14.
- **2.** Surface finish of mating piece is required to 0.01/100mm.
- 3. Interface Seal Kit # for X(C)G2V-10 02-412610, Nitrile 02-412609, Fluorocarbon
- **4.** Bolt kit for X(C)G2V-10 (6) M10x70 mm (6) 3/8"-16x2-3/4" UNC, MA=430Nm (317 lb-ft)
- **5.** Mounting bolts must be to DIN 912-10.9 class, or Class 12.9 (ISO 898), or SAE Grade 8.

Released Part Numbers

Model Code	
XCG2V-10CW-B-10	
F3-XCG2V-10CW-B-10	
XCG2V-10FW-B-10	
XG2V-10FW-B-10	
F3-XCG2V-10FW-B-10	
XCG2V-10GW-B-10	
XCG2V-10BW-B-10	
F3-XCG2V-10BW-B-10	
	XCG2V-10CW-B-10 F3-XCG2V-10CW-B-10 XCG2V-10FW-B-10 XG2V-10FW-B-10 F3-XCG2V-10FW-B-10 XCG2V-10GW-B-10 XCG2V-10GW-B-10

Bold items have better lead-time